


# TEN IN THE BED STORYPROPS LOTTO PAIRS



I have tweaked this so that you can try out the pairs activity without having to photocopy the noises. I've added a book cover to make up the sets. I have made up four lotto boards for pictures. Would you also like noises lotto board or a mixture of noises and pictures?

I have contructed a track with a bed in the centre and mini animals to fit on the bed.

www.collaborativelearning.org/teninthebed.pdf

Good for all pupils! Vital for EAL pupils!

If you don't get the chance to talk something through with others, you won't be able to write about it later confidently on your own.

Talk empowers writing!

Basic principles behind our talk for learning activities:

Oracy in curriculum contexts!

Build on chidren's own prior knowledge.

Move from concrete to abstract.

Ensure everyone works with

everyone else.

Extend social language towards

curriculum language.

Provide motivating ways to go over the
same knowledge more than once.

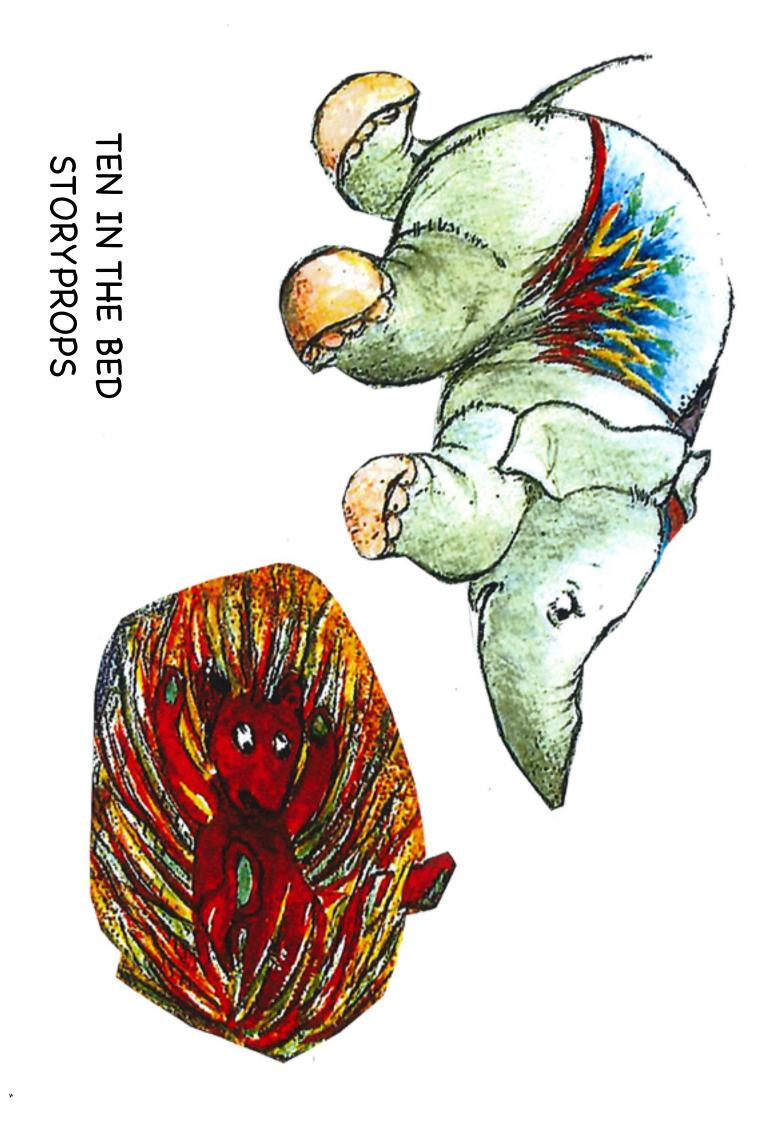


# TEN IN THE BED STORYPROPS

MUCH CHEAPER AND MORE INSPIRATIONAL THAN STORYSACKS (WE ACTUALLY CAME FIRST IN 1970s!) AND THEY WILL ENCOURAGE YOUR PARENTS TO KNIT OR SEW 3D PROPS

Storyprops: cut out characters which can be laminated and provided with a means of positioning and repositioning e.g. magnets, velcro, fuzzy felt


YOU CAN ALSO MAKE A FINGER SIZE RING OF LAMINATE, STICK IT ON THE BACK AND HEY PRESTO YOU HAVE FINGER PUPPETS OR...
YOU CAN FIT HEADBANDS ON THE BACK OR YOU CAN STICK THEM ON LOLLY STICKS





## TEN IN THE BED PAIRS PICTURES





OUCH THUD
BUMP CRASH BONK


DINK THUMP

SLAM DONK

#### TEN IN THE BED LOTTO BOARD ONE



#### TEN IN THE BED LOTTO BOARD TWO



www.collaborativelearning.org/teninthebed.pdf

## TEN IN THE BED LOTTO BOARD THREE



#### TEN IN THE BED LOTTO BOARD FOUR



